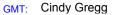


MONTHLY MEMBERSHIP PROGRESS REPORT

District 14 G

Results as of: 10/31/2015

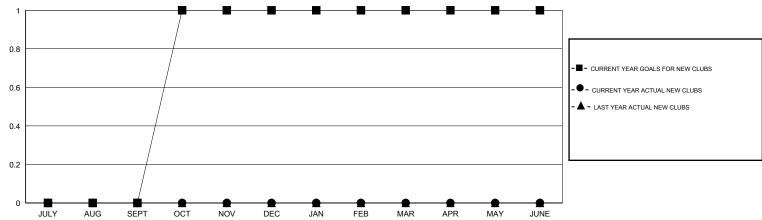


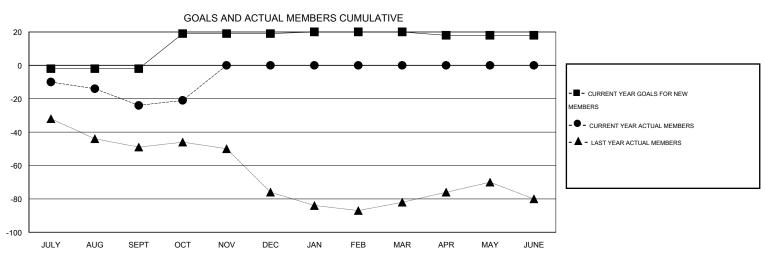
LOCATION PENNSYLVANIA

 $\mathsf{GMT}\;\mathsf{CA}\;1$

		Clubs			Members RESULTS FOR 2015-2016				
	RESUI	LTS FOR 2015-2016	1						
QUARTER	NEW CLUB GOAL	NEW CLUBS	DROPPED CLUBS	NET GAIN/LOSS	QUARTER	NEW MEMBER GOAL	CHARTER AND NEW MEMBERS ADDED	DROPPED MEMBERS	NET GAIN/LOSS
JULY/AUG/SEPT	0	0	0	0	JULY/AUG/SEPT	-2	13	37	-24
OCT/NOV/DEC JAN/FEB/MAR	0	0	0	0	OCT/NOV/DEC JAN/FEB/MAR	21 1	11 0	8 0	3 0
APR/MAY/JUNE	0	0	0	0	APR/MAY/JUNE	-2	0	0	0

GOALS AND ACTUAL NEW CLUBS CUMULATIVE





DROPPED CLUBS: 0 DROPPED MEMBERS		19 CLUBS OF 59 ADDED 1 OR MORE NEW MEMBERS	GENDER DISTRIBU MALE FEMALE	1,359 (80.08%) 338 (19.92%)	
DECEASED CLUB CANCELLED OTHER TOTAL	10 0 35 45	CLICK HERE FOR HEALTH ASSESSMENT DATA	FAMILY UNIT MEMBERS HEAD OF HOUSEHOLD NON-HEAD OF HOUSEHOL	D	318 155 163